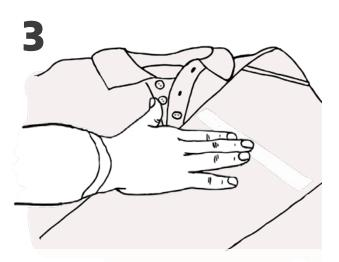


APPLICATION INSTRUCTIONS **BRILLIANT**® IRON-ON FILM FOR TEXTILES **C777** HOW TO APPLY THE HEAT TRANSFER FILM:



Set the iron to 121-135° C (no steam).



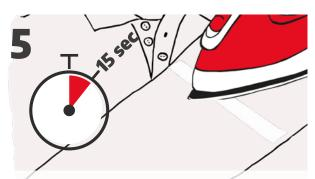
Place the patch where you would like to apply it with the grey side on the garment. Do not put the film over seams or hems.



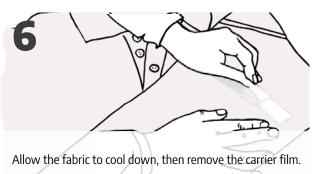
Use an ironing cloth or a silicone-coated heat protection sheet for delicate or coated garment.



Put the piece of clothing on a flat surface that is safe for ironing and remove all wrinkles.



Press the iron for 15 to 20 seconds onto the patch. DO NOT move the iron around, just press. Lift the iron a few times and change its position. This way you make sure that pressure is also applied in the steam hole areas.





PLEASE NOTE: The wash durability of the product improves with higher temperature and firmer pressure during application. Transfers are not suitable for every fabric (e.g. nylons or clothing with a water repellent finish).

Rev.: October 2016

www.reflecto.de/en